PHS Health & Wellbeing Metadata Catalogue

A resource for identifying and using publicly available health and wellbeing indicators

Grant Aitken, Catherine Foster, Neza Javornik, Kit Lawrence, Graham McGowan, Nipuni Rajapaksha, Myriam Scansetti, Deborah Shipton

Data and Digital Innovation & Population Health and Wellbeing

October 2024



PHS Health & Wellbeing Metadata Catalogue

Explore public health data & intelligence

This tool collates a range of PHS and other organisations' publicly available **dashboards** and **regular publications** for you to find health and wellbeing indicators.

Every dashboard or indicator has a **metadata profile** that is displayed in the side panel and activated by selecting a dashboard or indicator.

Public Health K Scotland	
☆ Home	Welcome Summary Home
E Metadata catalogue	
 Definitions 	Welcome to the Health & Wellbeing Metadata Catalogue
Visualisation	
Version	Click +/- to open and close the sections below
	What is this dashboard?
	Using the data catalogue +
	Definitions +
	Visualisation +
	Tell us what you think
	The dashboard is still in development and is subject to changes and refinements in the future. Contact phs.metadatacatalogue@phs.scot for more information or to provide feedback.

PHS Health & Wellbeing Metadata Catalogue


Explore public health data & intelligence

The metadata catalogue has a range of functions for PHS colleagues and anyone using data and intelligence for decision making:

- Highlights **duplication of effort** across our data outputs and the opportunities to re-use what already exists.
- Identifies and understand information gaps.
- Policy makers, public health partners, researchers and staff can find and use available evidence to inform health and wellbeing decisions.
- Users have a trusted source to identify existing health and wellbeing metrics, and evidence gaps.



Be the go-to source of public health data and intelligence



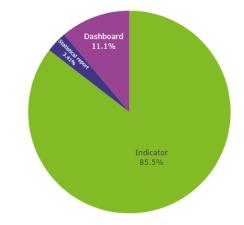
Dashboards, indicators, publications

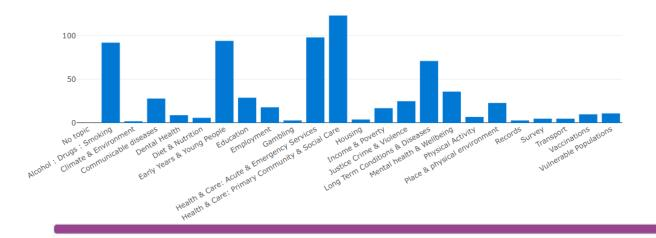
Metadata Catalogue Summary

This page gives a summary of the metadata stored in this catalogue. Each chart is interactive, hovering over each chart allows you to see more detail for each. Note that in many cases the total number of items included in the chart may seem to exceed the number of rows in the catalogue. This is caused by individual rows counting towards multiple health and wellbeing categories at once e.g., an indicator could be listed under Alcohol: Drugs: Smoking, Early Years & Young People and Health & Care: Acute & Emergency Services.

The metadata catalogue has a total of **556** rows, which are each either a dashboard, an indicator, or a statistical report. The proportions of these row types are shown in the pie chart to the right.

Of these, 374 are produced by PHS and 182 are produced by other organisations.





Health & wellbeing topic

The indicators in this metadata catalogue are split between **23** different health and wellbeing topics. The bar graph to the left shows how many rows are related with each topic.

Metadata Catalogue Options

	e Health & Wellbeing topic	Data source(s)	Equality	Geographies		Catalogue Download table
Visualisation Buttons Label Dashboard report name	e Health & Wellbeing topic	Data source(s)	Equality	Geographies 💧		
Suttons Label report name	e Health & Wellbeing topic	Data source(s)	Equality •	Geographies	Frequency	Tranda
Version						Trends
NHS Stop						
Search: 1 Image: Constraint of the second s	ocal Alcohol : Drugs : Smoking	National Smoking Cessation Database	SIMD Age	Scotland Health Board	quarterly	2014/15 to 2023/24
Columns to display: Annual 8 items selected Participation (in ScotPHO Preducation, Children and Training or people]Scot Select All Deselect All Produced by PHS Measure for 16- 19 Year Olds	d young PHO Early Years & Young People/Education/Employment	Development Scotland Annual Participation Measure	Age	Scotland Local Authority	1 yearly	2016 to 2023
Data source(s) ✓ Age Sex Equality ✓ Age Sex Equality ✓	/ Finder) Education	Skills Development Scotland	Disability Ethnicity SIMD Age Sex	Scotland	1 yearly	2015/16 to 2020/21
Geographies Link(s) Link instructions Frequency Last updated on 10 October 2024	Education/Employment	Scottish Government Education	Age	Scotland/Health Board/Local Authority Previou	1 yearly is 1 2	2004 to 2010 3 Next

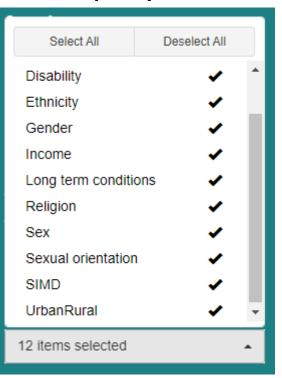


Metadata Catalogue Options

Which categories to use for filtering:

9 items selected 🔹				
Select All	Deselect All			
Label	~			
Health & wellbeing topic 🛛 🗸				
Tags	~			
Туре	~			
Produced by PH	is 🗸			
Data source(s)	~			
Sex	~			
Equality	~			
Geographies	~			
90 items selected	.			

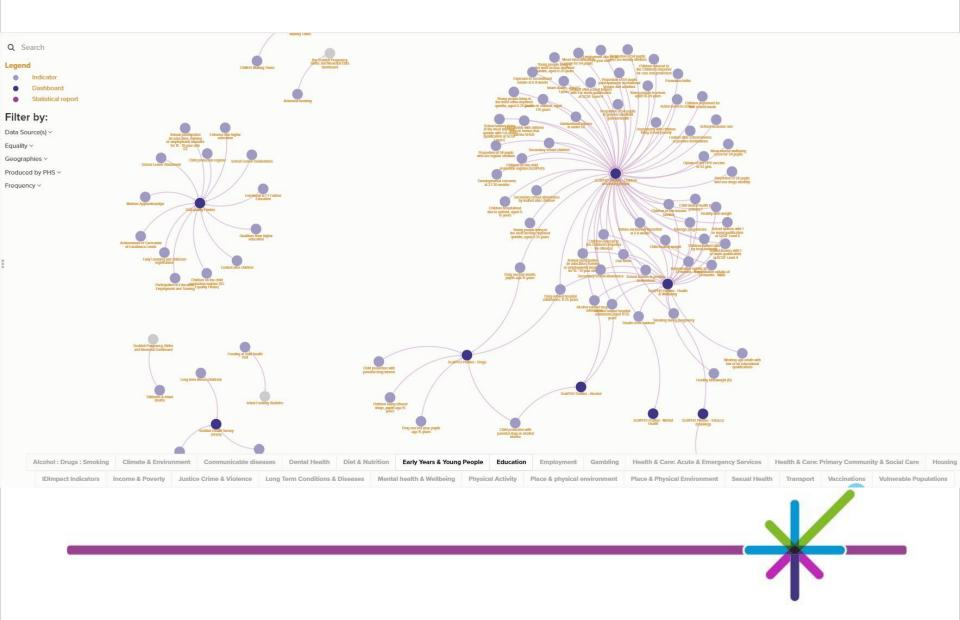
Equality



Geographies

Select All	Deselect All
Alcohol & Drug Partnership	✓ [↑]
Cancer Network	✓
Council Area	✓
GP Practice	*
GP Practice Clust	ter 🗸
Health & Social C Locality	are 🗸
Health & Social C Partnership	are 🗸
Health Board	✓
HMP Prisons or Y Offenders Institute	.
Hospital	✓
Intermediate Zone	e 🖌
Local Authority	✓
Regional	✓
Scotland	✓
Treatment Centre	🔹 🥜 🔨
16 items selected	•

Kumu Visualisation



PHS Health & Wellbeing Metadata Catalogue

Explore public health data & intelligence

Current Location

ScotPHO website: <u>Metadata Catalogue – ScotPHO</u>

Ongoing work

- Completing existing metadata
- Adding new sources: ASHE, Transport Scotland, Alcohol harms dashboard, Skills Development Scotland etc.
- For any feedback or queries please contact: phs.metadatacatalogue@phs.scot

